


## Flux linear workstation

Keeping abreast with developments in office design, the Flux workstation system is a response to contemporary open office design. Clean lines and balanced proportions make the Flux a stand out in the modern office environment.


Comprising a sturdy steel subframe with 100mm of height adjustment the Flux offers a clean and minimal aesthetic to the workplace.

The system allows for full soft wire cable reticulation and can be fitted with low divider screens and modesty panels.

The 25mm melamine worktops are available in our standard range of colours or can be specified with other colours from the local board manufacturer's Commercial Ranges.





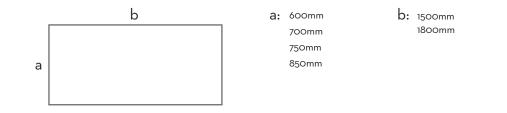


The system features stylish angled tapered tube steel legs and can be laid out in a dual-sided or a singlesided configuration incorporating a 90 degree straight leg if required.

Designed for ergonomics and durability the Flux meets all requirements for the contemporary office market.



Workstation dimensions:

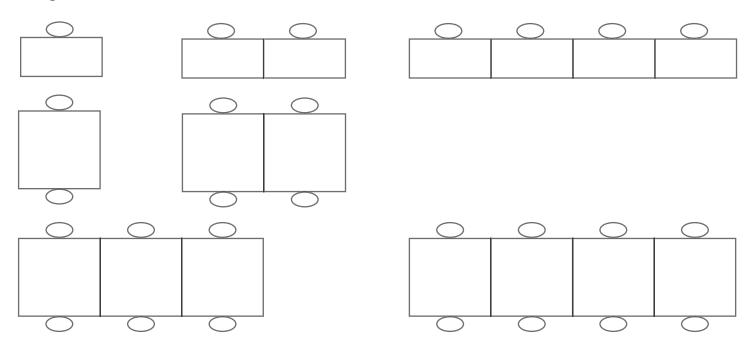




675 ~ 775 h

**DDK Commercial Interiors** 

## Configurations:



## Key system features:

- Flux frame in a multiple of sizes
- · Melamine tops in a standard DDK colour or commercial or custom colours
- Fitted with a variety of on desk, desk or floor mounted screens systems

## Cable Management Options:

- Under or above desk cabling options for soft or hard wiring power & data
- Stratum Desktop Management System or Melamine modesty panel Standard DDK Colours

Distributed by:



 Premier Office Furniture

 50 Concorde Drive, Keilor Park VIC 3042

 P: 03 9336 7500
 F: 03 9336 7527
 M: 0417 358 349

 E: abisognano@premierofficenational.com.au

www.premierofficefurniture.com.au